

SPECIFICATION SHEET

SPECIFICATION SHEET NO.	Q0531-SAR433M220S032
DATE	May 31, 2023
REVISION	AO
DESCRIPITION	SMD SAW Resonator L5.0*W5.0*H1.5mm 5050 Type 8 Pads SAR Series
	433.2200MHz, Insertion Loss: 2.0 dB Max.
	Tolerance: +/-75KHz
	Operating Temp. Range -40°C ~+85°C
	Reflow Profile Condition 260 °C Max. Tape/Reel, 1000pcs/Reel
	RoHS/RoHS III compliant
CUSTOMER	
CUSTOMER PART NUMBER	
CROSS REF. PART NUMBER	
ORIGINAL PART NUMBER	TGS SAR 433.22MA TLF
PART CODE	SAR433M220S032

VENDOR APPROVE			
Issued/Checked/Approved	Comporter Mandy So Transformer Mandy So Xu	Compose Ruby Zhang	Jack Zhang Tro _{A(*} , 301
DATE: May 31, 2023			
CUSTOMER APPROVE			

DATE:

5/31/2023

1



SMD SAW RESONATOR 5050 TYPE SAR SERIES

MAIN FEATURE

- SMD SAW Resonator L5.0*W5.0*H1.5mm 5050 Type 8 Pads
- Package Code QCC8C
- One Port SAW Resonator
- Electrostatic Sensitive Device (ESD)
- Low-loss and Short Lead time
- Cross more competitors part
- RoHS/RoHS III compliant

APPLICATION

- Bluetooth, wireless communication set
- Communication Electronics

PART CODE GUIDE

SAR	433M220	S	032
1	2	3	4

1) SAR: Series Code, SMD SAW Resonator L5.0*W5.0*H1.5mm 5050 Type 8 Pads

2) 433M220: Frequency range code for 433.220000MHz

- 3) S: SMD type, Package Tape/Reel
- 4) 032: Internal code (A~Z or 1~9 or Blank)






Req	uest	For	Quotation	



SMD SAW RESONATOR 5050 TYPE SAR SERIES

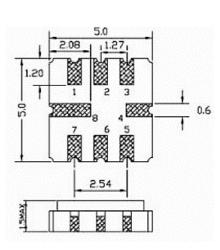
DIMENSION (Unit: mm)

Image for reference

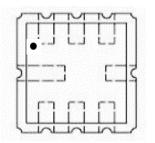


SAR series, Package Code QCC8C

L5.0*W5.0*H1.5mm 5050 Type



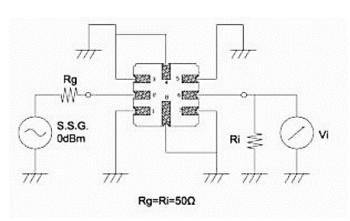
Pin	Configuration
2	Input
6	Output
1, 3, 5, 7	To be Grounded
4, 8	Case Ground



Marking:

Standard + • : Pin 1

Test Circuit



5/31/2023



SMD SAW RESONATOR 5050 TYPE SAR SERIES


ELECTRICAL PARAMETERS

Parameter	Part No. Symbol	Units	Value		
			Min.	Typical	Max.
Original Manufacturer	TGS			TGS Crystals	
Holder Type	SAR		SMD SAW Resonator L5.0*W5.0*H1.5mm 5050 Type 8 Pads		
Frequency Range (f0)	433.22M	MHz		433.220000	
Frequency Tolerance	А	KHz		±75	
Operation Temperance		°C	-40		+85
Storage Temperance		°C	-40		+85
DC Voltage		V		±30	
RF Power Dissipation		dBm		15	
Insertion Loss		dB		1.4	2.0
Quality Factor (Q) @Unload				13850	
Quality Factor (Q) @50 Ω Loaded				1871	
Turnover Temperature		°C			
Frequency Temp. Coefficient		ppm/°C			
Aging (Absolute Value during the First Year)		ppm/Year		≤±10	
DC Insulation Resistance		MΩ	1.0		
RF Equivalent RLC Model @Motional Resistance		Ω		15.6	25.0
RF Equivalent RLC Model @Motional Inductance		μH		81.35	120
RF Equivalent RLC Model @Motional Capacitance		fF		1.6	
Static Capacitance		pF	2.2	2.5	2.8
Package	т		Tape/Reel		
RoHS Status	LF		RoHS III compliant		
Add Value			Blank: N/A		
Internal Control Code			Blank: N/A		

Note: 1) Test Temperature: $25^{\circ}C \pm 2^{\circ}C$, Terminating source impedance: 50Ω Terminating load impedance: 50Ω

Original Part Number: TGS SAR 433.22MA TLF

5/31/2023



SMD SAW RESONATOR 5050 TYPE SAR SERIES

FREQUENCY RESPONSE

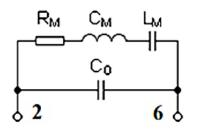


5/31/2023

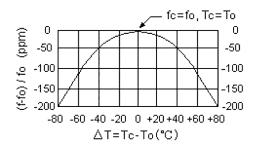


SMD SAW RESONATOR 5050 TYPE SAR SERIES

EQUIVALENT LC MODEL



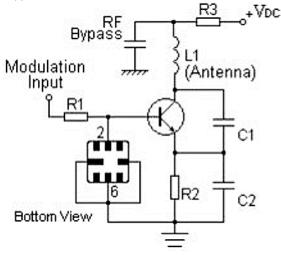
TEMPERATURE CHARACTERISTICS



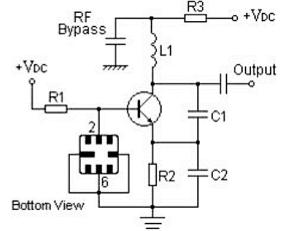
Note: The curve shown above accounts for resonator contribution only and does not include LC component temperature contributions.

PLICTYPCIAL APATION CIRCUITS


Typical Low-power Transmitter Application



Typical Local Oscillator Application



5/31/2023



SMD SAW RESONATOR 5050 TYPE SAR SERIES

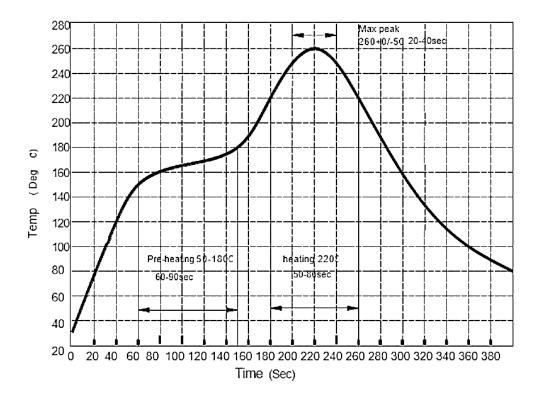
RELIABILITY

Test Items	Test Method And Conditions	Requirement
Temperature Storage	(1) Temperature: 85°C±2°C , Duration: 250h , Recovery time: 2h±0.5h (2) Temperature: –40°C±3°C , Duration: 250h ,Recovery time: 2h±0.5h	It shall remain electrical performance
Humidity Test	Conditions: 60°C±2°C , 90~95% RH Duration: 250h	after tests
Thermal Shock	Heat cycle conditions: TA=-40°C±3°C, TB=85°C±2°C, t1=t2=30min, Switch time: ≤3min, Cycle time: 100 times, Recovery time: 2h±0.5h.	
Vibration Fatigue	Frequency of vibration: 10~55Hz Amplitude:1.5mm Directions: X,Y and Z Duration: 2h	
Drop Test	Cycle time: 10 times Height: 1.0m	
Solderability	Temperature: 245°C±5°C Duration: 3.0s5.0s Depth: DIP2/3 , SMD1/5	
Resistance to Soldering Heat	 (1)Thickness of PCB:1mm , Solder condition: 260°C±5°C , Duration: 10±1s (2)Temperature of Soldering Iron: 350°C±10°C , Duration: 3~4s , Recovery time : 2 ± 0.5h 	



SMD SAW RESONATOR 5050 TYPE SAR SERIES

SUGGESTED REFLOW PROFILE (For Reference Only)

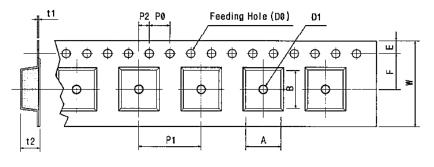


5/28/2023



SMD SAW RESONATOR 5050 TYPE SAR SERIES

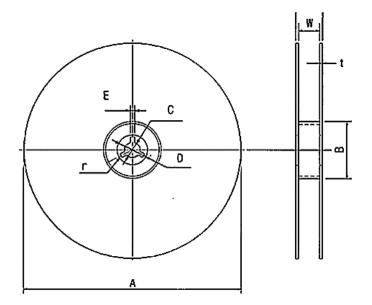
TAPE DIMENSION (Unit: mm, 1000pcs/Reel)



Tape Running Direction

Code	Dimension
W	12.0+/-0.30
F	5.50+/-0.10
E	1.75+/-0.10
P 0	4.00+/-0.10
P 1	8.00+/-0.10
P 2	2.00+/-0.10
D 0	Ø1.5+/-0.10
D 1	Ø1.0+/-0.25
t 1	0.30+/-0.01
t 2	2.10+/-0.10
А	6.40+/-0.10
В	5.20+/-0.10

REEL DIMENSION (Unit: mm)



Code	Dimension
А	Ø330.0+/-1.0
В	Ø100.0+/-0.5
С	Ø13.0+/-0.5
D	Ø21+/-0.8
E	2.00+/-0.5
W	13.0+/-0.30
t	3.0 Max.
r	1.00 Max.

5/28/2023



SMD SAW RESONATOR 5050 TYPE SAR SERIES

CAUTION

- 1. As a result of the particularity of inner structure of SAW products, it easy to be breakdown by electrostatic, so we should pay attention to ESD protect in the test.
- Static voltage between signal load and ground may cause deterioration and destruction of the component. Please avoid static voltage.
- Ultrasonic cleaning may cause deterioration and destruction of the component. Please avoid ultrasonic cleaning.
- 4. Only leads of component may be soldered. Please avoid soldering another part of component.
- 5. There is a close relationship between the device's performance and matching network. The specifications of this device are based on the test circuit shown above. L and C values may change depending on board layout. Values shown are intended as a guide only.
- 6. The temperature of manual welding should not exceed 300 °C.
- The specifications of this device are based on the test circuit shown above and subject to change or obsolescence without notice.
- 8. All equipment designs utilizing this product must be approved by the appropriate government agency prior to manufacture or sale.
- 9. Our liability is only assumed for the Surface Acoustic Wave (SAW) component(s) perse, not for applications, processes and circuits implemented within components or assemblies.
- 10. For questions on technology, prices and delivery, please contact our sales offices or e-mail: sales@NextGenComponent.com.

DISCLAIMER

NextGen Components, Inc. reserves the right to make changes to the product(s) and or information contained herein without notice. No liability is assumed as a result of their use or application. No rights under any patent

accompany the sale of any such product(s) or information 5/28/2023