

SPECIFICATION SHEET

SPECIFICATION SHEET NO.	Q0531-SAR423M220S032
DATE	May 31, 2023
REVISION	A0
DESCRIPITION	SMD SAW Resonator L5.0*W5.0*H1.5mm 5050 Type 8 Pads SAR Series
	423.2200MHz, Insertion Loss: 2.0 dB Max.
	Tolerance: +/-75KHz
	Operating Temp. Range -40°C ~+85°C
	Reflow Profile Condition 260 °C Max. Tape/Reel, 1000pcs/Reel
	RoHS/RoHS III compliant
CUSTOMER	
CUSTOMER PART NUMBER	
CROSS REF. PART NUMBER	
ORIGINAL PART NUMBER	TGS SAR 423.22MA TLF
PART CODE	SAR423M220S032

VENDOR APPROVE

Issued/Checked/Approved







DATE: May 31, 2023

CUSTOMER APPROVE		

sales@NextGenComponent.com

5/31/2023

DATE:



SMD SAW RESONATOR 5050 TYPE SAR SERIES

MAIN FEATURE

- SMD SAW Resonator L5.0*W5.0*H1.5mm 5050 Type 8 Pads
- Package Code QCC8C
- One Port SAW Resonator
- Electrostatic Sensitive Device (ESD)
- Low-loss and Short Lead time
- Cross more competitors part
- RoHS/RoHS III compliant

APPLICATION

- Bluetooth, wireless communication set
- Communication Electronics

PART CODE GUIDE



SAR	423M220	S	032
1	2	3	4


- 1) SAR: Series Code, SMD SAW Resonator L5.0*W5.0*H1.5mm 5050 Type 8 Pads
- 2) 423M220: Frequency range code for 423.220000MHz
- 3) S: SMD type, Package Tape/Reel
- 4) 032: Internal code (A~Z or 1~9 or Blank)

5/31/2023 2

SMD SAW RESONATOR 5050 TYPE SAR SERIES

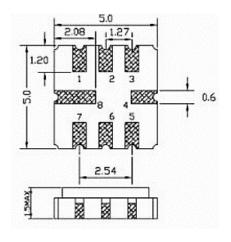
DIMENSION (Unit: mm)

Image for reference

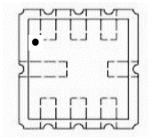


SAR series,

Package Code QCC8C L5.0*W5.0*H1.5mm 5050 Type



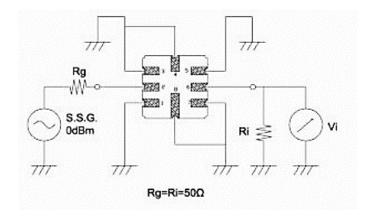
Pin	Configuration
2	Input
6	Output
1, 3, 5, 7	To be Grounded
4, 8	Case Ground



Marking:

Standard + • : Pin 1

Test Circuit



NextGen Components, Inc.



SMD SAW RESONATOR 5050 TYPE SAR SERIES

ELECTRICAL PARAMETERS

Parameter	Part No. Symbol	Units	Value		
	,		Min.	Typical	Max.
Original Manufacturer	TGS			TGS Crystals	
Holder Type	SAR		SMD SAW Resonator L5.0*W5.0*H1.5mm 5050 Type 8 Pads		
Frequency Range (f0)	423.22M	MHz	423.220000		
Frequency Tolerance	А	KHz		±75	
Operation Temperance		°C	-40		+85
Storage Temperance		°C	-40		+85
DC Voltage		V		±30	
RF Power Dissipation		dBm		15	
Insertion Loss		dB		1.4	2.0
Quality Factor (Q) @Unload				13850	
Quality Factor (Q) @50 Ω Loaded				1871	
Turnover Temperature		°C			
Frequency Temp. Coefficient		ppm/°C			
Aging (Absolute Value during the First Year)		ppm/Year		≤±10	
DC Insulation Resistance		ΜΩ	1.0		
RF Equivalent RLC Model @Motional Resistance		Ω		15.6	25.0
RF Equivalent RLC Model @Motional Inductance		μН		81.35	120
RF Equivalent RLC Model @Motional Capacitance		fF		1.6	
Static Capacitance		pF	2.2	2.5	2.8
Package	Т			Tape/Reel	
RoHS Status	LF		RoHS III compliant		
Add Value				Blank: N/A	
Internal Control Code				Blank: N/A	

Note: 1) Test Temperature: $25^{\circ}\text{C} \pm 2^{\circ}\text{C}$, Terminating source impedance: 50Ω Terminating load impedance: 50Ω

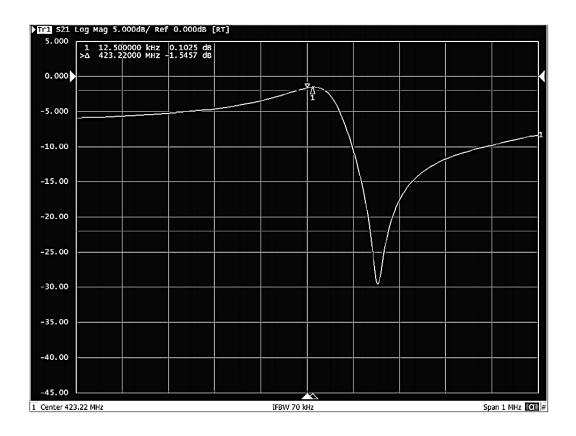
2) Original Part Number: TGS SAR 423.22MA TLF

5/31/2023 4



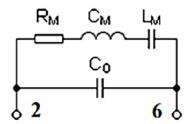
SMD SAW RESONATOR 5050 TYPE SAR SERIES

FREQUENCY RESPONSE

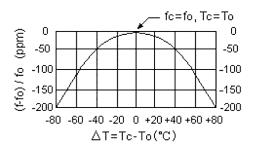


SMD SAW RESONATOR 5050 TYPE SAR SERIES

EQUIVALENT LC MODEL



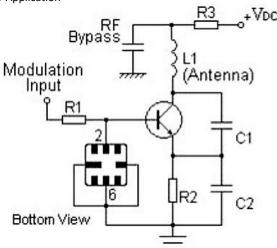
TEMPERATURE CHARACTERISTICS



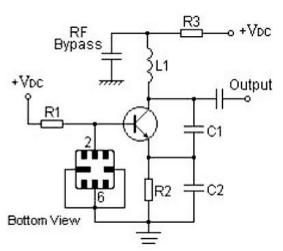
Note: The curve shown above accounts for resonator contribution only and does not include LC component temperature contributions.

PLICTYPCIAL APATION CIRCUITS

Typical Low-power Transmitter Application



Typical Local Oscillator Application



NextGen Components, Inc.



SMD SAW RESONATOR 5050 TYPE SAR SERIES

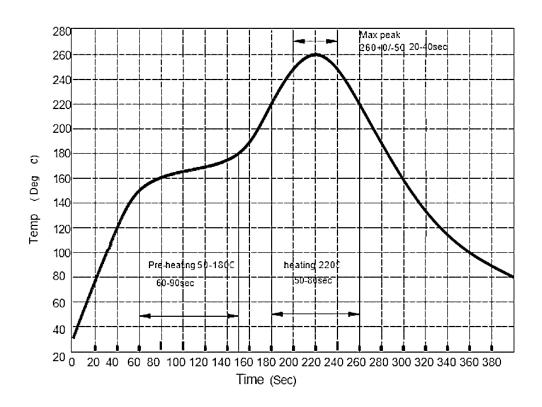
RELIABILITY

Test Items	Test Method And Conditions	Requirement
Temperature Storage	(1) Temperature: $85^{\circ}C\pm2^{\circ}C$, Duration: 250h, Recovery time: $2h\pm0.5h$ (2) Temperature: $-40^{\circ}C\pm3^{\circ}C$, Duration: 250h, Recovery time: $2h\pm0.5h$	It shall remain electrical performance
Humidity Test	Conditions: 60°C±2°C , 90~95% RH Duration: 250h	after tests
Thermal Shock	Heat cycle conditions: TA=-40°C±3°C, TB=85°C±2°C, t1=t2=30min, Switch time: ≤3min, Cycle time: 100 times, Recovery time: 2h±0.5h.	
Vibration Fatigue	Frequency of vibration: 10~55Hz Amplitude:1.5mm Directions: X,Y and Z Duration: 2h	
Drop Test	Cycle time: 10 times Height: 1.0m	
Solderability	Temperature: 245°C±5°C Duration: 3.0s5.0s Depth: DIP2/3 , SMD1/5	
Resistance to Soldering Heat	(1)Thickness of PCB:1mm , Solder condition: 260°C±5°C , Duration: 10±1s (2)Temperature of Soldering Iron: 350°C±10°C , Duration: 3~4s , Recovery time : 2 ± 0.5h	



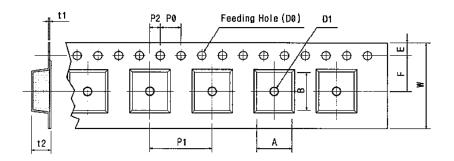
SMD SAW RESONATOR 5050 TYPE SAR SERIES

SUGGESTED REFLOW PROFILE (For Reference Only)



SMD SAW RESONATOR 5050 TYPE SAR SERIES

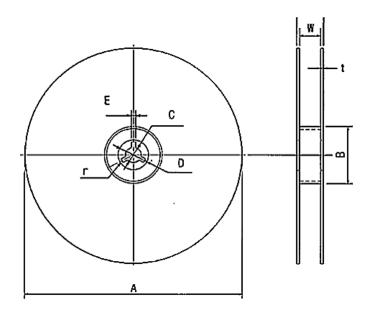
TAPE DIMENSION (Unit: mm, 1000pcs/Reel)



Tape Running Direction

Code	Dimension
W	12.0+/-0.30
F	5.50+/-0.10
E	1.75+/-0.10
P 0	4.00+/-0.10
P 1	8.00+/-0.10
P 2	2.00+/-0.10
D 0	Ø1.5+/-0.10
D 1	Ø1.0+/-0.25
t 1	0.30+/-0.01
t 2	2.10+/-0.10
А	6.40+/-0.10
В	5.20+/-0.10

REEL DIMENSION (Unit: mm)



Code	Dimension
А	Ø330.0+/-1.0
В	Ø100.0+/-0.5
С	Ø13.0+/-0.5
D	Ø21+/-0.8
E	2.00+/-0.5
W	13.0+/-0.30
t	3.0 Max.
r	1.00 Max.



SMD SAW RESONATOR 5050 TYPE SAR SERIES

CAUTION

- 1. As a result of the particularity of inner structure of SAW products, it easy to be breakdown by electrostatic, so we should pay attention to ESD protect in the test.
- Static voltage between signal load and ground may cause deterioration and destruction of the component.
 Please avoid static voltage.
- 3. Ultrasonic cleaning may cause deterioration and destruction of the component. Please avoid ultrasonic cleaning.
- 4. Only leads of component may be soldered. Please avoid soldering another part of component.
- 5. There is a close relationship between the device's performance and matching network. The specifications of this device are based on the test circuit shown above. L and C values may change depending on board layout. Values shown are intended as a guide only.
- 6. The temperature of manual welding should not exceed 300 °C.
- 7. The specifications of this device are based on the test circuit shown above and subject to change or obsolescence without notice.
- 8. All equipment designs utilizing this product must be approved by the appropriate government agency prior to manufacture or sale.
- 9. Our liability is only assumed for the Surface Acoustic Wave (SAW) component(s) perse, not for applications, processes and circuits implemented within components or assemblies.
- 10. For questions on technology, prices and delivery, please contact our sales offices or e-mail: sales@NextGenComponent.com.

DISCLAIMER

NextGen Components, Inc. reserves the right to make changes to the product(s) and or information contained herein without notice. No liability is assumed as a result of their use or application. No rights under any patent accompany the sale of any such product(s) or information