

SPECIFICATION SHEET

SPECIFICATION SHEET NO.	Q0531-SDR433M920S001
DATE	May 31, 2023
REVISION	A2
DESCRIPITION	SMD SAW Resonator L3.0*W3.0*H1.25mm 3030 Type 6 Pads SDR Series
	433.92000MHz, 1-Port, Insertion Loss: 2.2 dB Max.
	Tolerance ±75KHz
	Operating Temp. Range -40°C ~+85°C,
	Reflow Profile Condition 260 °C Max. Tape/Reel, 3000pcs/Reel
	RoHS/RoHS III compliant
CUSTOMER	
CUSTOMER PART NUMBER	
CROSS REF. PART NUMBER	
ORIGINAL PART NUMBER	TGS SDR 433.92MA TLF
PART CODE	SDR433M920S001

VENDOR APPROVE

Issued/Checked/Approved







DATE: May 31, 2023

CUSTOMER APPROVE	
DATE:	

5/31/2023



SMD SAW RESONATOR 3030 TYPE SDR SERIES

MAIN FEATURE

- SMD SAW Resonator L3.0*W3.0*H1.25mm 3030 Type 6 Pads
- One Port SAW Resonator
- Electrostatic Sensitive Device(ESD)
- Low-loss and Short Lead time
- Cross more competitors part
- RoHS/RoHS III compliant

APPLICATION

- Bluetooth, wireless communication set
- Communication Electronics

PART CODE GUIDE



SDR	433M920	S	001
1	2	3	4

1) SDR: SMD SAW Resonator L3.0*W3.0*H1.25mm 3030 Type 6 Pads SDR Series

2) 433M920: Frequency range code for 433.92000MHz

3) S: SMD type, Package Tape/Reel,


4) 001: Internal code (A~Z or 1~9 or Blank)

5/31/2023 2

SMD SAW RESONATOR 3030 TYPE SDR SERIES

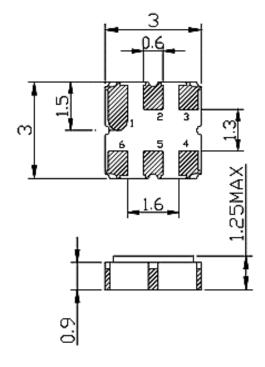
DIMENSION (Unit: mm, Tol.: +-0.15mm)

Image for reference



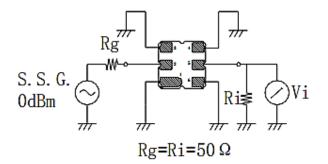
Marking Standard

SDR series L3.0*W3.0*H1.25mm 3030 Type



Pin	Configuration
2	Input
5	Output
1,3,4,6	Ground

Test Circuit






SMD SAW RESONATOR 3030 TYPE SDR SERIES

ELECTRICAL PARAMETERS

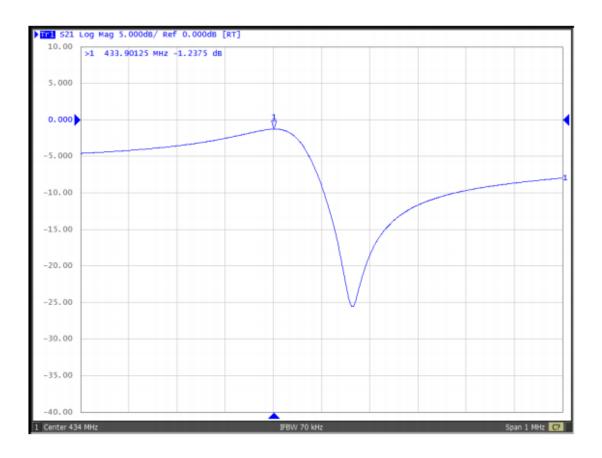
Parameter	Part No. Symbol	Units	Value		
	Symbol		Min.	Typical	Max.
Original Manufacturer	TGS		TGS Crystals		
Holder Type	SDR		SMD SAW Resonator L3.0*W3.0*H1.25mm 3030 Type 6 Pads		
Frequency Range (f0)	433.92M	MHz	433.92		
Frequency Tolerance	А	KHz		±75	
Operation Temperance		°C	-40		+85
Storage Temperance		°C	-55		+125
DC Voltage		V		±10	
RF Power Dissipation		dBm		10	
Insertion Loss		dB		1.3	2.2
Quality Factor (Q) @Unload				12000	
Quality Factor (Q) @50 Ω Loaded				1500	
Turnover Temperature		°C	10	25	40
Frequency Temp. Coefficient		ppm/°C		0.032	
Aging (Absolute Value during the First Year)		ppm/Year		≤±10	
DC Insulation Resistance		ΜΩ	1.0		
RF Equivalent RLC Model @Motional Resistance		Ω		12.196	
RF Equivalent RLC Model @Motional Inductance		μН		183.82	
RF Equivalent RLC Model @Motional Capacitance		fF		0.733	
Static Capacitance		pF		2.23	
Package	Т		Tape/Reel		
RoHS Status	LF		RoHS III compliant		
Add Value			Blank: N/A		
Internal Control Code			Blank: N/A		


Note: Original Part Number: TGS SDR 433.92MA TLF



SMD SAW RESONATOR 3030 TYPE SDR SERIES

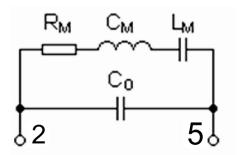
FREQUENCY RESPONSE



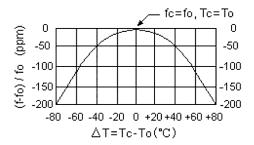


SMD SAW RESONATOR 3030 TYPE SDR SERIES

EQUIVALENT LC MODEL



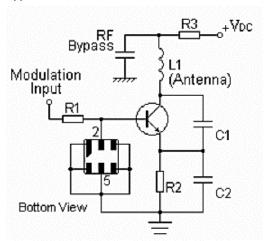
TEMPERATURE CHARACTERISTICS



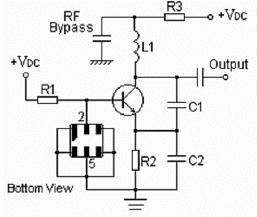
Note: The curve shown above accounts for resonator contribution only and does not include LC component temperature contributions.

PLICTYPCIAL APATION CIRCUITS

Typical Low-power Transmitter Application



Typical Local Oscillator Application



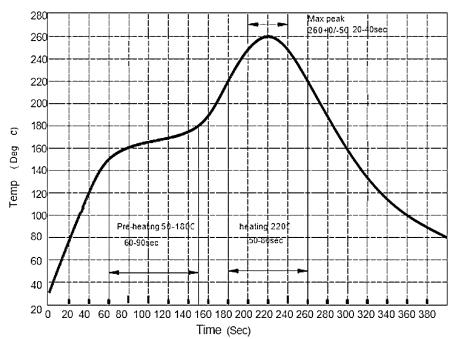


SMD SAW RESONATOR 3030 TYPE SDR SERIES

RELIABILITY

Test Items	Test Method And Conditions	Requirement
Temperature Storage	(1) Temperature: $85^{\circ}C\pm2^{\circ}C$, Duration: 250h, Recovery time: 20 ± 0.5 h (2) Temperature: $-55^{\circ}C\pm3^{\circ}C$, Duration: 250h, Recovery time: 20 ± 0.5 h	It shall remain electrical
Humidity Test	Conditions: 60°C±2°C , 90~95% RH Duration: 250h	performance
Thermal Shock	Heat cycle conditions: TA=-55°C±3°C, TB=85°C±2°C, t1=t2=30min, Switch time: ≤3min, Cycle time: 100 times, Recovery time: 2h±0.5h.	
Vibration Fatigue	Frequency of vibration: 10~55Hz Amplitude:1.5mm Directions: X,Y and Z Duration: 2h	
Drop Test	Cycle time: 10 times Height: 1.0m	
Solderability	Temperature: 245°C±5°C Duration: 3.0s5.0s Depth: DIP2/3 , SMD1/5	
Resistance to Soldering Heat	(1)Thickness of PCB:1mm , Solder condition: 260°C±5°C , Duration: 10±1s (2)Temperature of Soldering Iron: 350°C±10°C , Duration: 3~4s ,	
	Recovery time : 2 ± 0.5h	

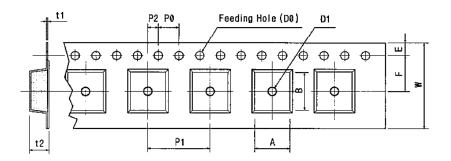
SUGGESTED REFLOW PROFILE (For Reference Only)



7

SMD SAW RESONATOR 3030 TYPE SDR SERIES

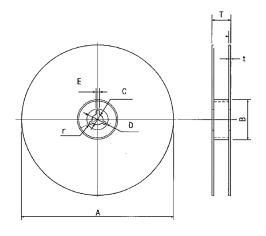
TAPE DIMENSION (Unit: mm, 3000pcs/Reel)



Tape Running Direction

•

REEL DIMENSION (Unit: mm)



Code	Dimension
W	12.0+/-0.30
F	5.50+/-0.10
E	1.75+/-0.10
P 0	4.00+/-0.10
P 1	8.00+/-0.10
P 2	2.00+/-0.10
D 0	Ø1.5+/-0.10
D 1	Ø1.5+/-0.25
t 1	0.30+/-0.01
t 2	1.90+/-0.05
Α	3.35+/-0.10
В	3.35+/-0.10

Code	Dimension
А	Ø330+/-1.0
В	Ø100+/-0.5
С	Ø13.0+/-0.5
D	Ø21+/-0.8
E	2.00+/-0.5
T	13.0+/-0.50
t	3.00 Max.
r	1.00 Max.



SMD SAW RESONATOR 3030 TYPE SDR SERIES

CAUTION

- 1. As a result of the particularity of inner structure of SAW products, it easy to be breakdown by electrostatic, so we should pay attention to ESD protect in the test.
- Static voltage between signal load and ground may cause deterioration and destruction of the component.
 Please avoid static voltage.
- Ultrasonic cleaning may cause deterioration and destruction of the component. Please avoid ultrasonic cleaning.
- 4. Only leads of component may be soldered. Please avoid soldering another part of component.
- 5. There is a close relationship between the device's performance and matching network. The specifications of this device are based on the test circuit shown above. L and C values may change depending on board layout. Values shown are intended as a guide only.
- 6. The temperature of manual welding should not exceed 300 °C.
- 7. The specifications of this device are based on the test circuit shown above and subject to change or obsolescence without notice.
- 8. All equipment designs utilizing this product must be approved by the appropriate government agency prior to manufacture or sale.
- 9. Our liability is only assumed for the Surface Acoustic Wave (SAW) component(s) perse, not for applications, processes and circuits implemented within components or assemblies.
- 10. For questions on technology, prices and delivery, please contact our sales offices or e-mail: sales@NextGenComponent.com.

DISCLAIMER

NextGen Components, Inc. reserves the right to make changes to the product(s) and or information contained herein without notice. No liability is assumed as a result of their use or application. No rights under any patent accompany the sale of any such product(s) or information

9