

# **SPECIFICATION SHEET**

SPECIFICATION SHEET NO.	Q0531-SGR433M920S001
DATE	May 31, 2023
REVISION	A2
DESCRIPITION	SMD SAW Resonator L3.2*W2.5*H0.7mm 3225 Type 4 Pads SGR Series
	433.92000MHz, 1-Port, Insertion Loss: 2.2 dB Max.
	Tolerance ±100KHz
	Operating Temp. Range -40°C ~+85°C,
	Reflow Profile Condition 260 °C Max. Tape/Reel, 1000pcs/Reel
	RoHS/RoHS III compliant
CUSTOMER	
CUSTOMER PART NUMBER	
CROSS REF. PART NUMBER	
ORIGINAL PART NUMBER	TGS SGR 433.92MB TLF
PART CODE	SGR433M920S001

#### **VENDOR APPROVE**

Issued/Checked/Approved








DATE: May 31, 2023

CUSTOMER APPROVE	
DATE:	

NextGen Components, Inc.

5/31/2023



### **SMD SAW RESONATOR 3225 TYPE SGR SERIES**

#### **MAIN FEATURE**

- SMD SAW Resonator L3.2\*W2.5\*H0.7mm 3225 Type 4 Pads
- One Port SAW Resonator
- Electrostatic Sensitive Device(ESD)
- Low-loss and Short Lead time
- Cross more competitors part
- RoHS/RoHS III compliant

#### **APPLICATION**

- Bluetooth, wireless communication set
- Communication Electronics

#### **PART CODE GUIDE**



SGR	433M920	S	001
1	2	3	4

1) SGR: SMD SAW Resonator L3.2\*W2.5\*H0.7mm 3225 Type 4 Pads SGR Series

2) 433M920: Frequency range code for 433.92000MHz

3) S: SMD type, Package Tape/Reel,


4) 001: Internal code (A~Z or 1~9 or Blank)

5/31/2023 2

# **SMD SAW RESONATOR 3225 TYPE SGR SERIES**

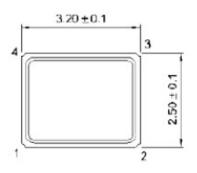
### **DIMENSION (Unit: mm, Tol.: +-0.15mm)**

#### Image for reference

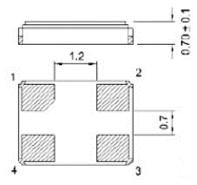


**Marking** Standard

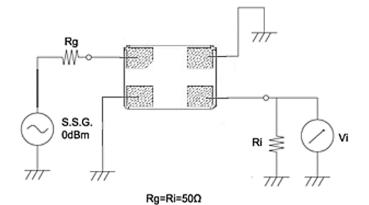
#### SGR series L3.2\*W2.5\*H0.7mm 3225 Type




Pin	Configuration		
1	Input/Output		
3	Output/input		
2,4	Ground		



#### **Test Circuit**



NextGen Components, Inc.



# **SMD SAW RESONATOR 3225 TYPE SGR SERIES**

#### **ELECTRICAL PARAMETERS**

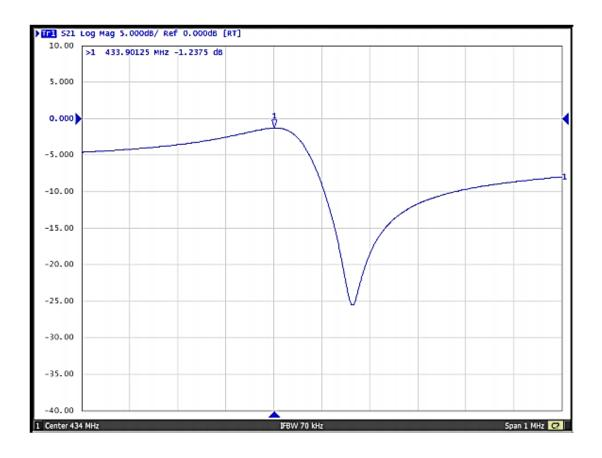
Parameter	Part No. Symbol	Units	Value		
			Min.	Typical	Max.
Original Manufacturer	TGS			TGS Crystals	
Holder Type	SGR		SMD SAW Resonator L3.2*W2.5*H0.70mm 3225 Type 4 Pads		
Frequency Range (f0)	433.92M	MHz	433.92		
Frequency Tolerance	В	KHz		±100	
Operation Temperance		°C	-40		+85
Storage Temperance		°C	-55		+125
DC Voltage		V		±10	
RF Power Dissipation		dBm		10	
Insertion Loss		dB		1.3	2.2
Quality Factor (Q) @Unload				12000	
Quality Factor (Q) @50 Ω Loaded				1500	
Turnover Temperature		°C	10	25	40
Frequency Temp. Coefficient		ppm/°C		0.032	
Aging (Absolute Value during the First Year)		ppm/Year		≤±10	
DC Insulation Resistance		ΜΩ	1.0		
RF Equivalent RLC Model @Motional Resistance		Ω		12.196	
RF Equivalent RLC Model @Motional Inductance		μН		183.82	
RF Equivalent RLC Model @Motional Capacitance		fF		0.733	
Static Capacitance		pF		2.23	
Package	Т		Tape/Reel		
RoHS Status	LF		RoHS III compliant		
Add Value			Blank: N/A		
Internal Control Code			Blank: N/A		


Note: Original Part Number: TGS SGR 433.92MB TLF



### **SMD SAW RESONATOR 3225 TYPE SGR SERIES**

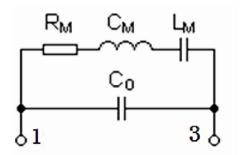
#### **FREQUENCY RESPONSE**



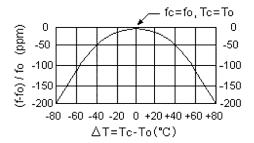


### **SMD SAW RESONATOR 3225 TYPE SGR SERIES**

#### **EQUIVALENT LC MODEL**



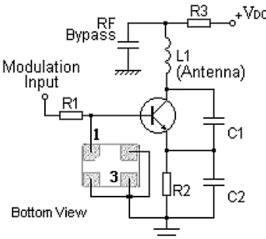
#### **TEMPERATURE CHARACTERISTICS**



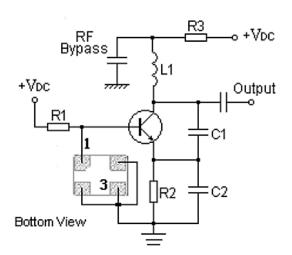
Note: The curve shown above accounts for resonator contribution only and does not include LC component temperature contributions.

#### PLICTYPCIAL APATION CIRCUITS

Typical Low-power Transmitter Application



**Typical Local Oscillator Application** 



5/31/2023

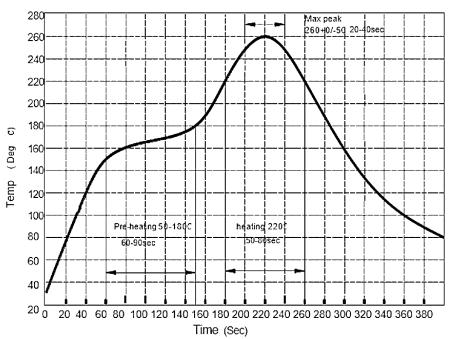


### **SMD SAW RESONATOR 3225 TYPE SGR SERIES**

#### **RELIABILITY**

Test Items	Test Method And Conditions	Requirement
Temperature Storage	(1) Temperature: $85^{\circ}C\pm2^{\circ}C$ , Duration: 250h, Recovery time: $2h\pm0.5h$ (2) Temperature: $-55^{\circ}C\pm3^{\circ}C$ , Duration: 250h, Recovery time: $2h\pm0.5h$	It shall remain electrical
Humidity Test	Conditions: 60°C±2°C , 90~95% RH Duration: 250h	performance
Thermal Shock	Heat cycle conditions: TA=-55°C±3°C, TB=85°C±2°C, t1=t2=30min, Switch time: ≤3min, Cycle time: 100 times, Recovery time: 2h±0.5h.	after tests
Vibration Fatigue	Frequency of vibration: 10~55Hz Amplitude:1.5mm  Directions: X,Y and Z Duration: 2h	
Drop Test	Cycle time: 10 times Height: 1.0m	
Solderability	Temperature: 245°C±5°C Duration: 3.0s5.0s Depth: DIP2/3 , SMD1/5	
Resistance to	(1)Thickness of PCB:1mm , Solder condition: 260°C±5°C ,	
Soldering Heat	Duration: 10±1s	
	(2)Temperature of Soldering Iron: 350°C±10°C, Duration: 3~4s,	
	Recovery time : 2 ± 0.5h	

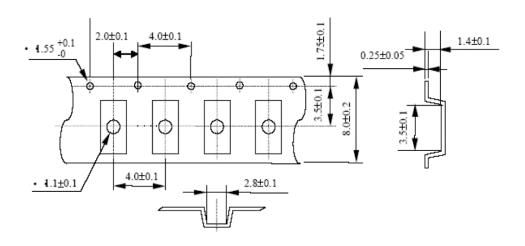
### **SUGGESTED REFLOW PROFILE (For Reference Only)**



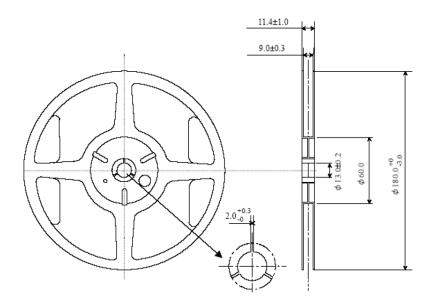
7

# **SMD SAW RESONATOR 3225 TYPE SGR SERIES**

### TAPE DIMENSION (Unit: mm, 1000pcs/Reel)



### **REEL DIMENSION (Unit: mm)**





### **SMD SAW RESONATOR 3225 TYPE SGR SERIES**

#### **CAUTION**

- 1. As a result of the particularity of inner structure of SAW products, it easy to be breakdown by electrostatic, so we should pay attention to ESD protect in the test.
- Static voltage between signal load and ground may cause deterioration and destruction of the component.
   Please avoid static voltage.
- Ultrasonic cleaning may cause deterioration and destruction of the component. Please avoid ultrasonic cleaning.
- 4. Only leads of component may be soldered. Please avoid soldering another part of component.
- 5. There is a close relationship between the device's performance and matching network. The specifications of this device are based on the test circuit shown above. L and C values may change depending on board layout. Values shown are intended as a guide only.
- 6. The temperature of manual welding should not exceed 300 °C.
- 7. The specifications of this device are based on the test circuit shown above and subject to change or obsolescence without notice.
- 8. All equipment designs utilizing this product must be approved by the appropriate government agency prior to manufacture or sale.
- 9. Our liability is only assumed for the Surface Acoustic Wave (SAW) component(s) perse, not for applications, processes and circuits implemented within components or assemblies.
- 10. For questions on technology, prices and delivery, please contact our sales offices or e-mail: sales@NextGenComponent.com.

#### **DISCLAIMER**

NextGen Components, Inc. reserves the right to make changes to the product(s) and or information contained herein without notice. No liability is assumed as a result of their use or application. No rights under any patent accompany the sale of any such product(s) or information

9